

LED PLACEMENT AND HALO SPOTS

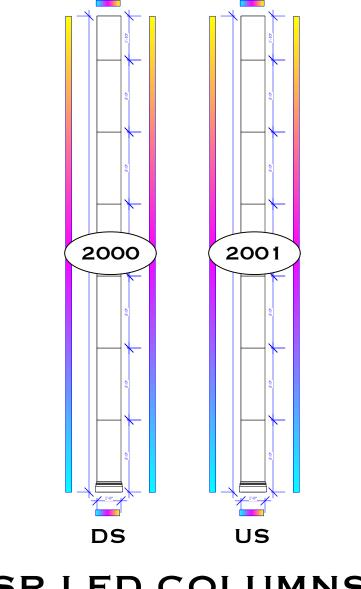
(5) LED SLIMPAR CLONES PER WALL (HANG YOKE HORIZONAL AT TOP OF WALL. LED PARS WILL FOCUS TO MIDSTAGE) (1) ETC S-4 36 DEGREE W/ 750WATT LAMP ACCESSORY: R132 GEL, DROP IN IRIS, S-4 HANDLE S-4 NEEDS TO BE ABLE TO PAN <> WND NOT LOSEN THE CLAMP BOLT

PLEASE SECURE ALL COMPONETS

SIDE SL WALLS

LED PLACEMENT AND HALO SPOTS

(5) LED SLIMPAR CLONES PER WALL (HANG YOKE HORIZONAL AT TOP OF WALL. LED PARS WILL FOCUS TO MIDSTAGE) (1) ETC S-4 36 DEGREE W/ 750WATT LAMP ACCESSORY: R132 GEL, DROP IN IRIS, S-4 HANDLE S-4 NEEDS TO BE ABLE TO PAN <> WND NOT LOSEN THE CLAMP BOLT PLEASE SECURE ALL COMPONETS

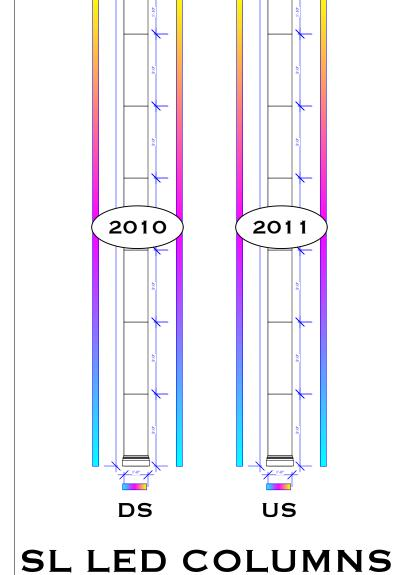


SR LED COLUMNS

US & DS

DETAILS: (1) 12 V BATTERY PER BENCH (1) WIRELESS DMX PER BENCH (1) LENGTH OF LED TAPE PER COLUMN (1) DMX DECODER NOTE: USE THE SAME LED TAPE FROM THE WINDOWS FOR THE MUSIC MAN

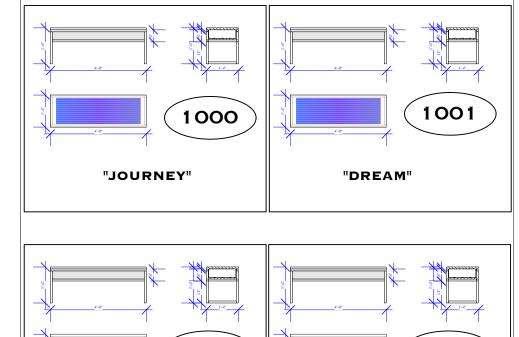
PLEASE SECURE ALL COMPONETS

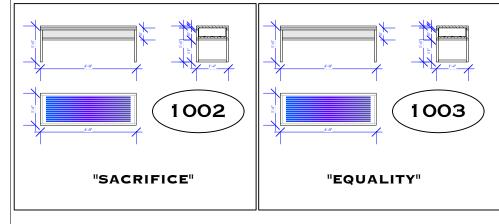


US & DS

DETAILS: (1) 12 V BATTERY PER BENCH (1) WIRELESS DMX PER BENCH (1) LENGTH OF LED TAPE PER COLUMN (1) DMX DECODER NOTE: USE THE SAME LED TAPE FROM THE WINDOWS FOR THE MUSIC MAN

PLEASE SECURE ALL COMPONETS





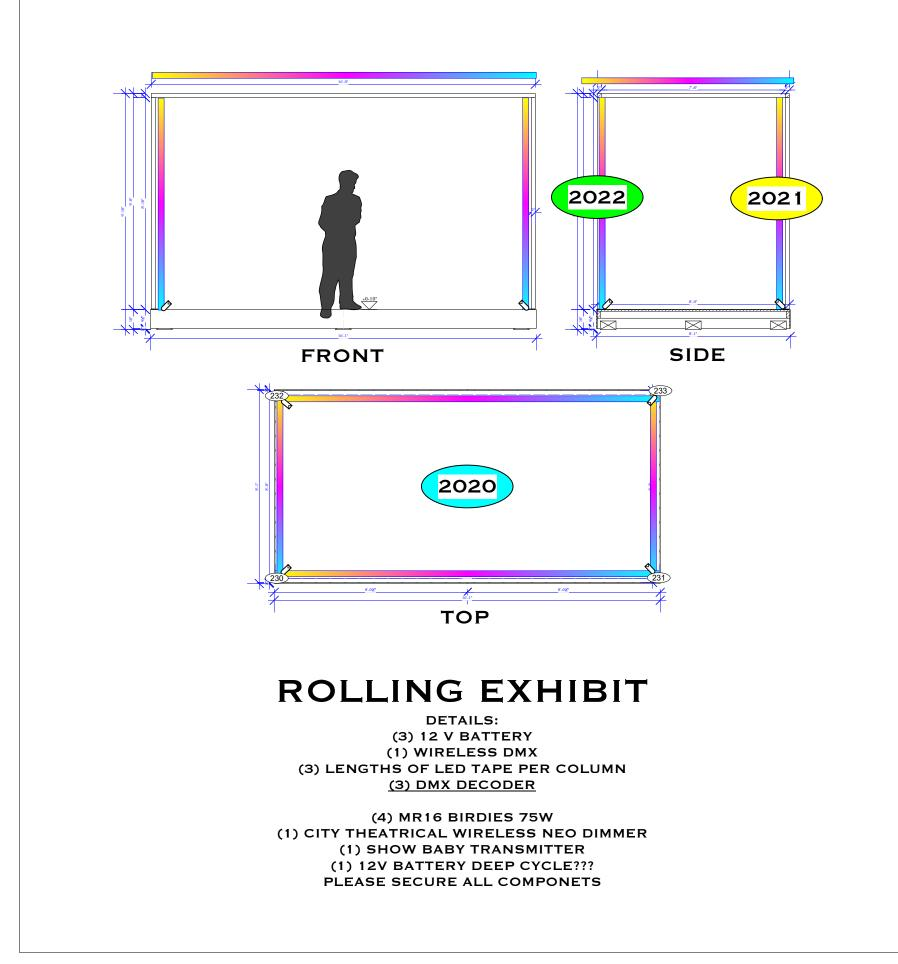
LIGHT UP BENCHES x4


(1) 12 V BATTERY PER BENCH

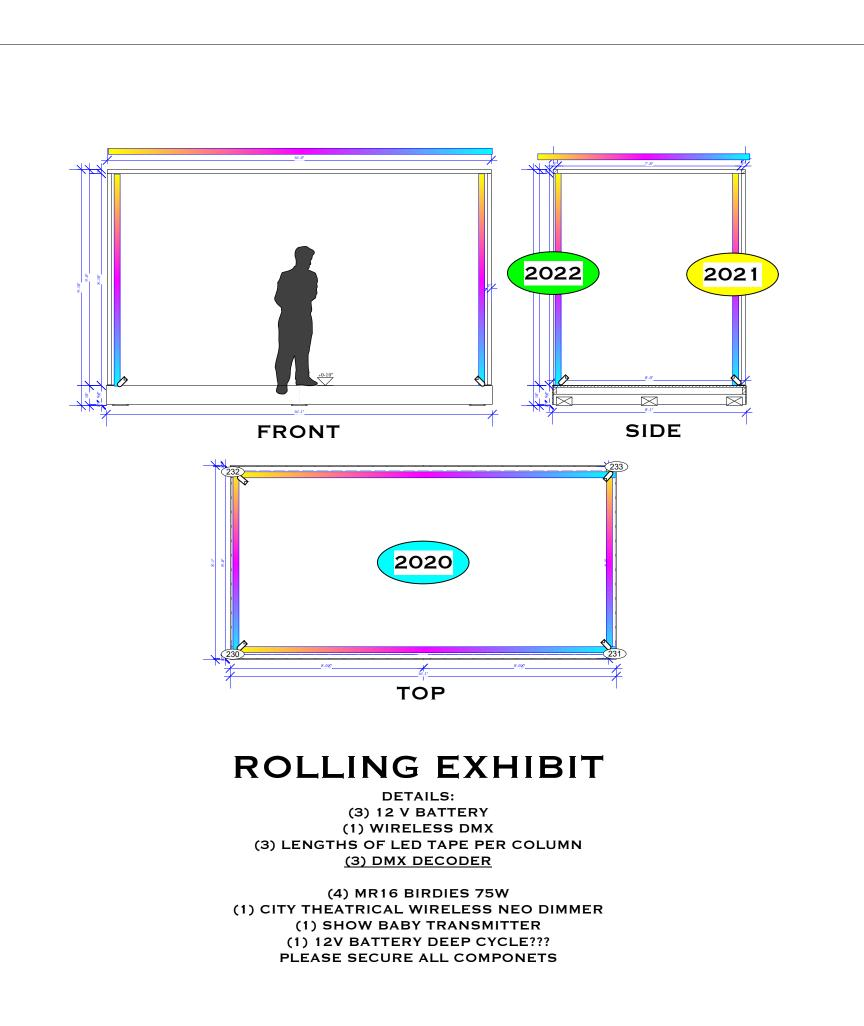
(1) DMX DECODER

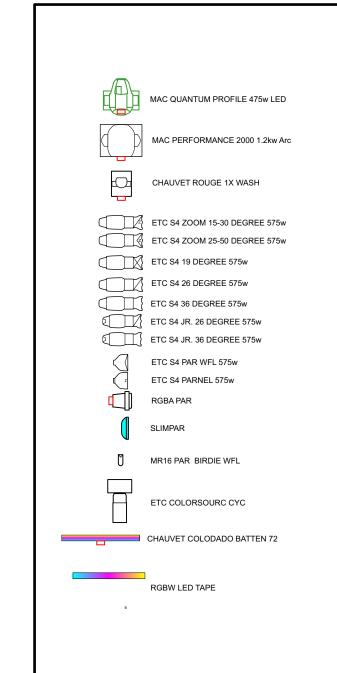
(1) WIRELESS DMX PER BENCH (1) LENGTH OF LED TAPE PER BENCH/ APPOXIMATELY 45'6" (1) WIRELESS DMX BATTERY POWERED PER BENCH

PLEASE SECURE ALL COMPONETS









NOTES

- No substitutions without designers approval. - Please have all color and templates dropped prior to focus. - All trims are to house deck, unless otherwise specified - Hang all units on 18" centers unless noted. - Refer to hook up for all color, template, and accessory information. Specifically the offstage booms.

- Deck mounts and Set mounts will be determined by Designer -Please have spare data and circuits on each electric. -Deck and bridge mounted unit placement will be

determined by Designer
-Please have extra R119, R132, R113

This drawing represents design intent and concept

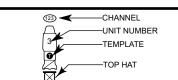
The designer and assistant designers are

responsible for visual aspects of the production

only, and all specifications provided relate soley to the appearance of the lighting and not to matters of electrical and structural soundness and/or saftey. The implementation of this design must comply with the most stringent applicable federal and local saftey and fire codes. The designer is not qualified to determine electrical or structural appropriateness of the design and will not assume responsibility for damages resulting through improper engineering and/or implementation in the handling of the elements of the lighing design. The designer agrees to make

prompt correcting alterations to any specification found to be incompatible with proper safety precautions.

LEGEND





PRESENTS

DIRECTED BY: JOE BARROS

SCENIC DESIGN MATTHEW IMHOFF

LIGHTING DESIGN

CHRISTIAN SPECHT (229) 630-3209 CHRISTIANSPECHT5792@GMAIL.COM

MASTER ELECTRICIAN: PAIGE BAUMANN

PRACTICALS

6/21/2022

DRAWN BY: CMS

SCALE: 1/4" = 1'

REV: 2 7/3/2022

EXCEPT WHERE NOTED